

Salient Features

- ✓ Redundant communication (CAN-Eth, Eth-Eth)
- ✓ Connects to easYgenXT and group controller
- ✓ Manage one or two breakers
- ✓ Touch screen remote operator panel
- ✓ Power measurement class 1
- Direct connect up to 690 Vac



Multi-Breaker control for complex power management applications

Description

Woodward's easYgen | LS-6XT control is synchronizer controller with integrated mains decoupling and protection features. It enables several redundant communication schemes with peer controls. The applications range from independent synch check relay to complex power management sys-tem with multiple utility feeds, bus tie breakers and group breakers in combination with Wood-ward's easYgen-3400XT/3500XT equipped genset controllers and/or easYgen | GC-3400XT equipped genset groups. Redundant busses running among the peer controls ensure that availability of your power generation asset is not compromised to a single point of failure.

The LS-6XT control together with easYgen-3000XT controls are designed to support OEM switch-gear builders, generator packagers, and system integrators standardize on a single hardware for a multitude of utility parallel or island operations. Off-the-shelf LS-6XT control is software configurable for one/two breaker control, gensets / genset groups handling, and stand-alone/multi-unit application.

The LS-6XT controller is available in a rugged aluminum powder coated housing. An LED Annunciator plate is integrated to the front for local annunciation of alarms that are customizable on-site. Woodward RP-3000XT is supported over a separate Ethernet network that works as remote operator control panel.

Features

- Up to 32 LS-6XT controls are supported with up to 32 easYgen-3400XT/3500XT.
- Up to 64 LS-6XT are supported in one network with up to 16 GC-3400XT, each group consisting up to 31 gensets.
- In group controller applications that require the LS-6XT to work inside the group (with easYgens) AND outside the group (with group controllers), up to 32 LS-6XT can be used with easYgens and up to 64 LS-6XT can be used with group controllers.
- Purpose-built software to support single bus or redundant bus communications.
- Three independent true RMS AC measurement (system A, system B and auxiliary voltage).
- Remotely selectable breaker transition modes: Open, Closed (short parallel <100ms), Inter-change, Indefinite parallel.
- Internal power calculation with option to feed-in active power from external transducer.
- · Phase match or slip frequency synchronization with voltage matching.
- Several built-in protection elements (including ROCOF, phase shift and flexible limits for custom protection).
- · Segment control for the load sharing.
- Automatic date and time synchronization between the LS-6XT units and the connected easYgen-3400XT/3500XT controls.
- Detailed interface communication diagnostics to monitor, visualize and troubleshoot all the connected controls in the network.
- LS-6XT "Stand alone" mode without the easYgen-3400XT/3500XT is possible.
- Custom logic and configurable I/Os driven by LogicsManager and AnalogManger.
- HMI supported with RP-3000XT offering standard and customizable screens.

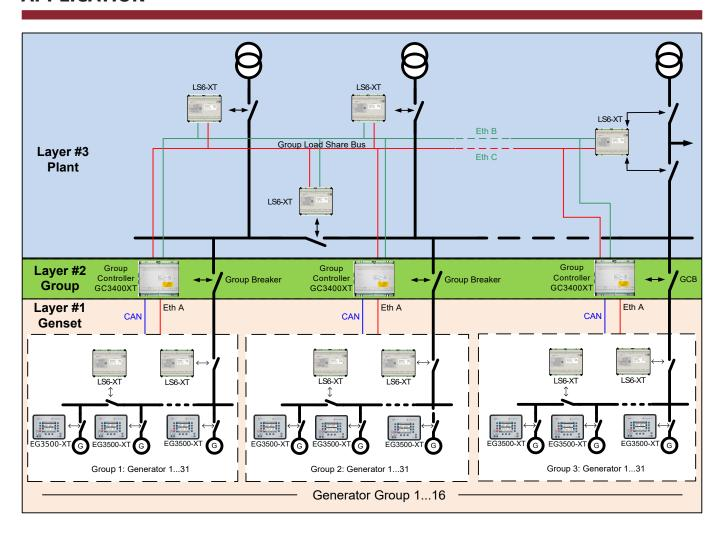
- Premium circuit breaker control for reliability demanding complex power management applications
 - Peak shaving operation
 - Import/Export operation
 - Islanded & Utility parallel operation
- Control up to 64 breakers on up to 128 bus segments in an application
- Purpose built application schemes
 - One/two breaker control
 - Gensets/genset groups handling
 - Stand-alone/multiunit operation
- Forward and reverse synchronization between utility and genset group
- Redundant Ethernet communication
- Ethernet and RS-485 interfaces for remote control and visualization
- Customizable logic, HMI screens (with RP-3000XT) and alarms
- Adjustable vector groups for synchronization

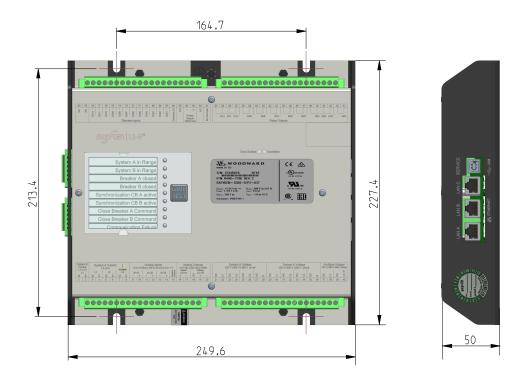
Specifications

Power supply	12/24 Vdc (8 to 40 Vdc)
Intrinsic consumption	max. 22 W
	40 to 70 °C / -40 to 158 °F
Ambient temp. (storage)	40 to 80 °C / -40 to 176 °F
	95 %, non-condensing
	ırable)(Υ / Δ)
	ted)69 / 120 Vac
	(Vmax)
	ated (Vrated)400 / 690 VAC
	(Vmax)520 / 897 VAC
	e Volt. (Vsurge)6.0 kV
_	Class 0.5
Measurable alternator windir	
	w, 3p-4w, 3p-4w OD, 1p-2w, 1p-3w
•	50 to 650,000 Vac
	1.25×Vrated
	50/60 Hz (30 to 85 Hz)
	tance per path2.5 M Ω
= :	r path< 0.15 W
Current (Isolated, softwa	
	1 A or 5 A
, , , , , , , , , , , , , , , , , , ,	$IsystemB = 1.5 \times Irated$
Setting range	1 to 32,000 A
	< 0.10 VA
	t (1 s)[1] 50×Irated,
	[5] 10×Irated
Accuracy	

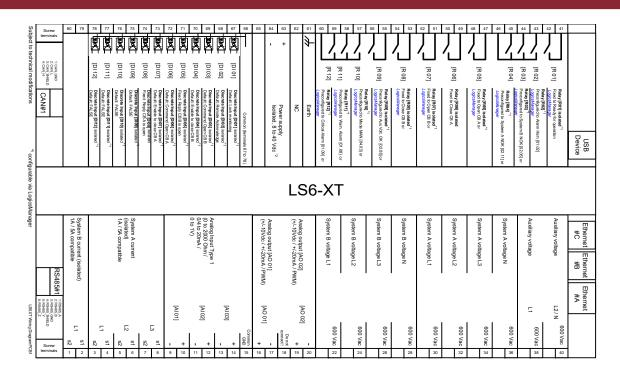
Power	
Setting range	0.5 to 99,999.9 kW/kvar
Accuracy	
	isolated
Input range	12/24 VDC (8 to 40 VDC)
Input resistance	approx. 20 kΩ
Relay outputs	isolated
Contact material	AgNi
Load (GP)	2.00 Aac@250 Vac 2.00 Adc@24 VDC
Analog inputs (is	olated)freely scalable
Type 1	0 to 1 V / 0 to 2000 Ohms / 0 to 20 mA
Resolution	16 Bit
Maximumpermissib	ole voltage against genset Ground9 V
Maximum permissi	ble voltage genset Ground to PE100 V
	isolated) freely scalable
	\dots ± 10 V / ± 20 mA / PWM
Basic insulation vol	tage (AO#2)500 Vac
Reinforced insulation	on voltage (AO#2)
Insulation voltage (AO#1)100 Vac
	12 Bit
	lable)Internal resistance
Output ± 20 mA (s	calable)Maximum load 500 Ω
Housing	Back panel mounting,
	Powder Coated Sheet metal housing
Dimensions W x H	x D (P1):250 × 228 × 50 mm
Connection	screw/plug terminals 2.5 mm²
	approx. 1,750 g
Listings	CE, UL, cUL, EAC (pending)
	, , , , , , , , , , , , , , , , , , ,

APPLICATION





TERMINAL DIAGRAM



RELATED PRODUCTS

- Genset Controller easYgen-3400/3500XT (Product Specification # 37583)
- Group Controller easYgen | GC-3400XT-P1 (Product Specification # 37896)
- ToolKit (Product Specification # 03366)
- LDSS Emulation Tool (Product Specification #37897)
- RP-3000XT (Product Specification #37594, P/N: 8446-1061)
- DataTelegramMapper Tool (Application Note #37684)
- Localization tool (P/N: 10-011-569)



Contact:

North & Central America

⊕ +1 (208) 278 3370
 ⊕ +1 (970) 962-7272
 ⊠ SalesPGD_NAandCA@woodward.

South America

⊕ +55 19 3708 4760⋈ SalesPGD SA@woodward.com

Europe

Stuttgart: +49 711 78954 510SalesPGD_EMEA@woodward.com

Middle East & Africa

® +971 (2) 678 4424

☑ SalesPGD_EMEA@woodward.com

Russia

★49 711 78954-515SalesPGD_EMEA@woodward.com

China

★86 512 8818 5515SalesPGD CHINA@woodward.com

India

⊕ +91 124 4399 500■ Sales_India@woodward.com

ASEAN & Oceania

⊕ +49 711 78954 510SalesPGD_ASEAN@woodward.com

www.woodward.com Subject to alterations, errors excepted. Subject to technical modifications.

This document is distributed for informational purposes only. It is not to be construed as creating or becoming part of any Woodward Company contractual or warranty obligation unless expressly stated in a written sales contract.

We appreciate your comments about the content of our publications. Please send comments including the document number below to stgt-doc@woodward.com

For more information please contact:

© Woodward All Rights Reserved B37913- 2020/7/Stuttgart

FEATURES OVERVIEW

<i>ERŞY</i> GEN LS-6 ^{xT}	easYgen LS-6XT
Model	LS-612
Package	P1
Measuring	. =
System A voltage (up to 690 VAC)	3-ph
System A current (1 A or 5 A software selectable)	
System B voltage (up to 690 VAC)	3-ph
System B current (1 A or 5 A software selectable)	
Auxiliary voltage (up to 690 VAC)	1-ph
Control	p
Breaker control logic (open and closed transition <100 ms) FlexApp™	1/2
Number of supported Woodward LS-6 units with easYgen-3400/3500XT	32
Number of supported Woodward LS-6 units with easYgen GC-3400XT	64
Single and multiple-unit operation	1
Auto, Manual and test operating modes	1
Breaker synchronization (+/- slip frequency / phase matching)	1
Vector group adjustment for synchronization	1
Configurable dead bus closure direction	1
GGB (Generator Group Breaker) Control	1
Import / export control (kW and kvar)	1
HMI	
RP-3000XT support DynamicsLCD™	1
Configuration via PC	1
Event recorder with real time clock (battery backup)	1
Date and Time Sync. between LS-6XT, easYgen-3400XT/3500XT and GC-	1
3400XT	
Configurable LEDs on Faceplate, x8	✓
Protection (Equivalent ANSI #)	
Over-/undervoltage (59/27)	✓
Over-/underfrequency (810/U)	✓
Voltage asymmetry (47)	
Phase shift (78)	✓
df/dt (ROCOF) (81)	✓
QV monitoring	✓
Time-dependent voltage	✓
Mains voltage increase (accord. to VDE-AR-N-4105)	1
Synch-Check (25)	1
Monitoring	
Breaker open/close monitoring	✓
Synchronization time out monitoring	1
Voltage Plausibility	1
Freely configurable alarms	✓
Flexible Limits	/
I/Os	10 (11)
Discrete alarm inputs (configurable) LogicsManager™ LogicsManager™	12 (11)
Discrete outputs (configurable) LogicsManager [™]	12 (11)
Analog inputs configurable FlexIn™	3
Analog outputs: \pm 10V, \pm 20mA, PWM; configurable AnalogManager TM	2
CAN bus communication interfaces FlexCAN [™]	1
Ethernet Modbus TCP Slave interface	3
USB Serial interface	1
RS-485 Modbus RTU Slave interface	1
Listings/Approvals	
UL / cUL Listing (61010 ,6200)	<i>'</i>
CE	Davidina.
EAC	Pending
Part Numbers P/N	0440 2222
Cabinet back mounting w / o display	8440-2222
Spare connector KIT	8923-2319